



HiKu7 Mono PERC

575 W ~ 605 W

CS7L-575 | 580 | 585 | 590 | 595 | 600 | 605MS (IEC1000 V) CS7L-575|580|585|590|595|600|605MS(IEC1500 V)

MORE POWER



Module power up to 605 W Module efficiency up to 21.4 %



Up to 3.5 % lower LCOE Up to 5.7 % lower system cost



Comprehensive LID / LeTID mitigation technology, up to 50% lower degradation



Compatible with mainstream trackers, cost effective product for utility power plant



Better shading tolerance

MORE RELIABLE



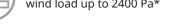
40 °C lower hot spot temperature, greatly reduce module failure rate



Minimizes micro-crack impacts



Heavy snow load up to 5400 Pa, wind load up to 2400 Pa*





Linear Power Performance Warranty*

12 Years Enhanced Product Warranty on Materials and Workmanship*

1st year power degradation no more than 2% Subsequent annual power degradation no more than 0.55%

*According to the applicable Canadian Solar Limited Warranty Statement.

MANAGEMENT SYSTEM CERTIFICATES*

ISO 9001:2015 / Quality management system ISO 14001:2015 / Standards for environmental management system ISO 45001: 2018 / International standards for occupational health & safety

PRODUCT CERTIFICATES*

IEC 61215 / IEC 61730 / INMETRO UL 61730 / IEC 61701 / IEC 62716 Take-e-way

Canadian Solar recycles panels at the end of life cycle







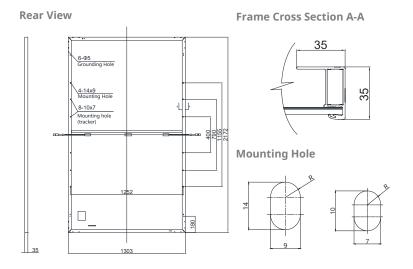


^{*} The specific certificates applicable to different module types and markets will vary, and therefore not all of the certifications listed herein will simultaneously apply to the products you order or use. Please contact your local Canadian Solar sales representative to confirm the specific certificates available for your Product and applicable in the regions in which the products will be used.

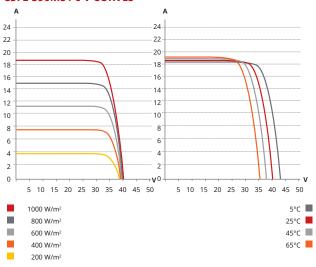
CSI Solar Co., Ltd. is committed to providing high quality solar products, solar system solutions and services to customers around the world. Canadian Solar was recognized as the No. 1 module supplier for quality and performance/price ratio in the IHS Module Customer Insight Survey, and is a leading PV project developer and manufacturer of solar modules, with over 52 GW deployed around the world since 2001.

^{*} For detailed information, please refer to the Installation Manual.

ENGINEERING DRAWING (mm)



CS7L-590MS / I-V CURVES



ELECTRICAL DATA | STC*

575MS	580MS	585MS	590MS	595MS	600MS	605MS
575 W	580 W	585 W	590 W	595 W	600 W	605 W
) 33.9 V	34.1 V	34.3 V	34.5 V	34.7 V	34.9 V	35.1 V
16.97 A	17.02 A	17.06 A	17.11 A	17.15 A	17.20 A	17.25 A
40.3 V	40.5 V	40.7 V	40.9 V	41.1 V	41.3 V	41.5 V
18.22 A	18.27 A	18.32 A	18.37 A	18.42 A	18.47 A	18.52 A
20.3%	20.5%	20.7%	20.8%	21.0%	21.2%	21.4%
-40°C ~	+85°C					
1500V	(IEC) or	1000V (I	EC)			
CLASS	C (IEC 6	1730)				
30 A						
Class A						
0 ~ + 5	W					
	575 W) 33.9 V) 16.97 A 40.3 V 18.22 A 20.3% -40°C ~ 1500V CLASS 30 A Class A	575 W 580 W) 33.9 V 34.1 V) 16.97 A 17.02 A 40.3 V 40.5 V 18.22 A 18.27 A 20.3% 20.5% -40°C ~ +85°C 1500V (IEC) or CLASS C (IEC 6	575 W 580 W 585 W 33.9 V 34.1 V 34.3 V 16.97 A 17.02 A 17.06 A 40.3 V 40.5 V 40.7 V 18.22 A 18.27 A 18.32 A 20.3% 20.5% 20.7% -40°C ~ +85°C 1500V (IEC) or 1000V (I CLASS C (IEC 61730) 30 A Class A	575 W 580 W 585 W 590 W 0) 33.9 V 34.1 V 34.3 V 34.5 V 1) 16.97 A 17.02 A 17.06 A 17.11 A 40.3 V 40.5 V 40.7 V 40.9 V 18.22 A 18.27 A 18.32 A 18.37 A 20.3% 20.5% 20.7% 20.8% -40°C ~ +85°C 1500V (IEC) or 1000V (IEC) CLASS C (IEC 61730) 30 A Class A	575 W 580 W 585 W 590 W 595 W 33.9 V 34.1 V 34.3 V 34.5 V 34.7 V 16.97 A 17.02 A 17.06 A 17.11 A 17.15 A 40.3 V 40.5 V 40.7 V 40.9 V 41.1 V 18.22 A 18.27 A 18.32 A 18.37 A 18.42 A 20.3% 20.5% 20.7% 20.8% 21.0% -40°C ~ +85°C 1500V (IEC) or 1000V (IEC) CLASS C (IEC 61730) 30 A Class A	-40°C ~ +85°C 1500V (IEC) or 1000V (IEC) CLASS C (IEC 61730) 30 A Class A

^{*} Under Standard Test Conditions (STC) of irradiance of 1000 W/m², spectrum AM 1.5 and cell temperature of 25°C. Measurement uncertainty: ±3 % (Pmax).

MECHANICAL DATA

Specification	Data
Cell Type	Mono-crystalline
Cell Arrangement	120 [2 x (10 x 6)]
Dimensions	2172 × 1303 × 35 mm
Dimensions	(85.5 × 51.3 × 1.38 in)
Weight	31.4 kg (69.2 lbs)
Front Cover	3.2 mm tempered glass
Гиана	Anodized aluminium alloy,
Frame	crossbar enhanced
J-Box	IP68, 3 bypass diodes
Cable	4 mm ² (IEC)
Cable Length (Including Connector)	460 mm (18.1 in) (+) / 340 mm (13.4 in) (-) or customized length*
Connector	PV-KST4/xy-UR, PV-KBT4/xy-UR (IEC 1000 V) or T4-PC-1 (IEC 1500 V) or PV-KST4-EVO2/XY, PV-KBT4-EVO2/XY (IEC 1500 V) or UTXCFA4AM, UTXCMA4AM (IEC 1500 V)
Per Pallet	31 pieces
Per Container (40' HQ)	527 pieces

^{*} For detailed information, please contact your local Canadian Solar sales and technical representatives.

ELECTRICAL DATA | NMOT*

CS7L	575MS	580MS	585MS	590MS	595MS	600MS	605MS
Nominal Max. Power (Pmax)	431 W	435 W	439 W	442 W	446 W	450 W	454 W
Opt. Operating Voltage (Vmp)	31.8 V	32.0 V	32.2 V	32.3 V	32.5 V	32.7 V	32.9 V
Opt. Operating Current (Imp)	13.56 A	13.60 A	13.64 A	13.70 A	13.73 A	13.77 A	13.80 A
Open Circuit Voltage (Voc)	38.1 V	38.3 V	38.5 V	38.7 V	38.8 V	39.0 V	39.2 V
Short Circuit Current (Isc)	14.68 A	14.73 A	14.77 A	14.80 A	14.85 A	14.88 A	14.93 A

^{*} Under Nominal Module Operating Temperature (NMOT), irradiance of 800 W/m² spectrum AM 1.5, ambient temperature 20°C, wind speed 1 m/s.

TEMPERATURE CHARACTERISTICS

Specification	Data
Temperature Coefficient (Pmax)	-0.34 % / °C
Temperature Coefficient (Voc)	-0.26 % / °C
Temperature Coefficient (Isc)	0.05 % / °C
Nominal Module Operating Temperature	41 ± 3°C

PARTNER SECTION

^{*} The specifications and key features contained in this datasheet may deviate slightly from our actual products due to the on-going innovation and product enhancement. CSI Solar Co., Ltd. reserves the right to make necessary adjustment to the information described herein at any time without further notice. Please be kindly advised that PV modules should be handled and installed by qualified people who have professional skills and please carefully read the safety and installation instructions before using our PV modules.